

#### ZHEJIANG HANGCHA IMP. & EXP. CO., LTD.

Factory site: 666 Xiangfu Road, Hangzhou, Zhejiang, China (311305)

Tel: +86-571-88926735 88926755 Fax: +86-571-88926789 88132890

sales@hcforklift.com www.hcforklift.com



Facebook



YouTube



















 ${\it HANGCHA\,GROUP\,CO., LTD.} \ reserves \ the \ right to \ make any \ changes \ without \ notice \ concerning$ colors, equipment, or specifications detailed in this brochure, or to discontinue individual models. The colors of trucks, delivered may differ slightly from those in brochures.



## **XC Series 3-Wheel Electric Forklift Truck With Lithium Power**

with capacities of 1,300 to 2,000kg



The World of Hangcha **SINCE 1956** 

# XC Series 3-Wheel Electric Forklift Truck With Lithium power

Covering models with a tonnage of 1.3t, 1.5t, 1.6t, 1.8t and 2.0t respectively the new XC series three-point new energy electric forklifts are HANGCHA's dedicated-purpose battery forklifts subsequent to the XC series four-point dedicated-purpose battery forklifts.

Equipped with the dedicated lithium battery cells and modules for the XC series forklifts, which are developed jointly by HANGCHA and CATL, the truck has the features of high lifting speed, high driving speed, excellent ergonomic design, easy operation and high safety.



#### **Excellent ergonomic design**

- / The truck has a large operation space more than 50% larger than that of the traditional three-point electric truck.
- / The enlarged brake pedal and appropriate regenerative braking function can effectively reduce the driver's fatigue.
- / For the optional integrated fingertip operating system, the combined operation armrest integrates the emergency shut-off, horn and quadruple thumb switches, etc., is electrically controlled through the CAN bus, and is highly reliable.

## Easy operations and maintenance

- / With the fully sealed hood and side plates, all major components including the electrically controlled components, motor, electrical components, etc. are sealed from dust and water.
- / Vulnerable parts and key parts are arranged reasonably to facilitate maintenance and repair.
- / The hood (with a self-locking gas spring) can be opened at a large angle facilitating the maintenance and replacement of the battery.

#### **Advancement**

- / The high-frequency MOSFET integrated controller ensures smooth and accurate driving and lifting control, and has excellent speed regulation performance, good performance of electronic control matching the motor, functions of regenerative braking, reverse braking and anti-sliding on ramps, etc., and high safety and reliability.
- / The ultra-high power AC drive motor has a bridge structure.
- / An ultra-high power AC oil pump motor is used. The system has high efficiency, complete protection functions, built-in speed and temperature sensors, and greatly improved reliability and life.
- / The noise can be as low as 73dBA.

#### Comfort

- / Owing to the low center of gravity and good stability, the driver feels comfortable during turning.
- / The intelligent sensing enables buffered descending. When the fork is 100 - 60mm away from the ground, the descending will automatically slow down, so that the goods and pallet will not hit the ground and the goods and ground can be protected effectively.
- / Silence, no pollution, energy saving and other advantages meet environmental protection requirements.
- / With friendly human-computer interfaces, the new large-screen LED instruments have good visibility and clear readings.



The dashboard in the driver's cab is placed overhead and can be seen when the driver lift her/his head, and the function buttons can be pressed easily



The packs can be easily removed by a manual or electric cart, and can be repaired and maintained conveniently



The wide-view mast with optimized design is unlikely to obstruct the operator's line of sight. The enlarged opening size of the fork carriage enables a wider view. The high fulcrum of the tilt cylinder enables better force bearing and more stable operation of the mast



The ergonomically designed tilt-adjustable smalldiameter steering wheel makes the driver feel good



The seat can be adjusted back and forth by 210mm
The operator can choose the best driving position

#### **Main Accessories**

- / The main electrical components such as the motor controller, contactor, power plug, emergency cut-off switch, dashboard, accelerator, are all products of well-known foreign brands.
- / The emergency cut-off switch equipped for the standard configuration complies with European safety regulations.
- / Electronic and hydraulic overload protection devices.
- / The truck has passed the CE certification.

## **Standard Specification**

- / Dual AC drive motors
- / High-power AC oil pump motor
- / Silent gear pump
- / Multi-function color screen instrument cluster
- / Large integral rubber pedal pad
- / Stamped iron hood, stamped iron side plates
- / Stamped stainless steel boarding step
- / Handbrake with a touch-proof mechanism
- / Turning deceleration function
- / Cloud smart module
- / Fork descending buffering
- / SPE power selection
- / Mileage display, operating time display
- / Integrated fuse box
- / DC-DC converter
- / Doublet multiway valve
- / Emergency shut-off switch
- / Reversing buzzer
- / Traction pin
- / Load sensing steering system
- / Standard duplex mast, fork, fork carriage and load backrest
- / Lithium packs with low temperature electric heating systems
- / The gas spring of the hood with a touch-proof mechanism
- / LED combination headlights, LED combination three-color tail lights
- / Charging muzzle meeting national standards



Large-capacity CATL battery packs								
Tonnage	Std.	Opt. 80V/271Ah						
1.3-1.8t	80V/202Ah							
2.0t	80V/271Ah	80V/375Ah						

#### **Safety**

- / The optional descending lock function can disable the descending function when the driver leaves the seat, and enable high safety.
- / The standard configuration provides a fork descending buffering function. In addition, an optional electronic control function for buffering the fork's ascending is provided to protect the goods from falling and damaging the ground.
- / The handbrake can be optionally equipped with an alarm buzzer to prompt the driver to pull up the handbrake before leaving the truck.
- / Three horn buttons are provided, which are respectively on the driver's steering wheel, thumb switch equipped armrest (optional) and reverse armrest (optional), for alerting and protecting the surrounding people.
- / A PIN code should be provided before entering the system. 99 sets of PIN codes are available for the administrator. The truck is highly secured and irrelevant personnel cannot start the truck.

### **Options**

- / Lithium packs that can be replaced quickly
- / Start with a PIN code or by swiping a card
- / Ultra-elastic solid nose tire
- / Environmentally-friendly colored solid tire
- / Left and right rearview mirrors
- / Reversing video
- / Front/rear blue lights
- / Rear operation lights
- / Cold storage truck
- / Reverse armrest (containing a horn button)
- / Fully enclosed cab
- / OPS seat sensing function
- / Fork ascending buffering
- / Triple multiway valve
- / Quadruple multiway valve
- / Quintuple multiway valve
- / Widened / heightened load backrest
- / Widened fork carriage
- / Forks of other lengths
- / Full free duplex mast
- / Full free triplex mast
- / Integrated side shifter
- / Attachments of other specifications
- / Grammer MSG531 suspended seat
- / Dedicated lithium battery charger (Titan or Schneider)
- / Integrated fingertip control system including ergonomic armrests
- / Toolbox, folder



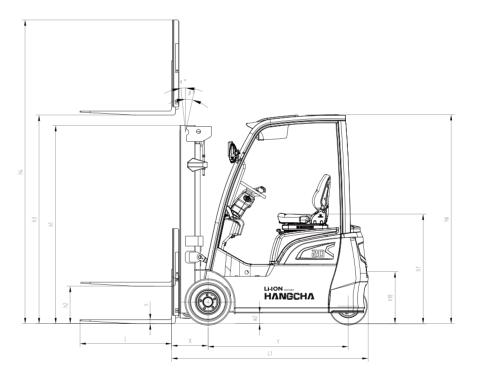
## XC Series 3-Wheel Electric Forklift Truck With Lithium Power Specification

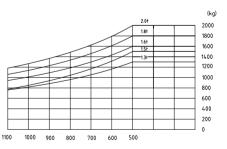
	1.1	Manufacturer (abbreviation)		HANGCHA GROUP CO.,LTD.						
	1.2	Manufacturers type designation		CBU213-XCU80-21	T T		CPDS18-XCD8G-SI	CPDS20-XCD8G-SI		
0.0	1.3	Drive: electric (battery or mains), diesel, petrol, fuel gas		electric	electric	electric	electric	electric		
if	1.4	Operator type: hand, pedestrian, standing, seated, order-picker		seated	seated	seated	seated	seated		
mark	1.5	Load capacity/rated load	Q (kg)	1300	1500	1600	1800	2000		
Distinguishing mark	1.6	Load centre distance	c (mm)	500	500	500	500	500		
-	1.8	Load distance, centre of drive axle to fork	x (mm)	360	360	360	360	365		
	1.9	Wheelbase	y (mm)	1270	1270	1270	1270	1400		
	2.1	Service Weight		2570	2770	2940	3090	3200		
Weight	2.2	Axle loading, laden front/rear	kg kg	3420/450	3765/505	4010/530	4315/575	4580/620		
Wei	2.3		_	1185/1385				1365/1835		
	3.1	Axle loading, unladen front/rear  Tyres: solid rubber, superelastic, pneumatic, polyurethane	kg	solid	1260/1510	1340/1600 solid	1335/1755 solid			
, n	3.2	Tyre size, front		18x7-8	solid 18x7-8	18x7-8	18x7-8	solid 200/50-10		
assi	3.3	Tyre size, none		15x4.5-8	15x4.5-8	15x4.5-8	15x4.5-8	15x4.5-8		
Tyres, chassis	3.5	Wheels, number front rear (x = driven wheels)		2x/2	2x/2	2x/2	2x/2	2x/2		
ly re		Tread, front	hio (mm)	914	914	914	914	932		
-	3.6	Tread, rear	b <sub>10</sub> (mm) b <sub>11</sub> (mm)	178	178	178	178	178		
			Grad	7/6						
	4.1	Tilt of mast/fork carriage forward/backward  Height, mast lowered		1978	7/6 1978	7/6	7/6 1978	7/6 1978		
		Free lift	h1 (mm)	1978		1978 140				
	4.3	Lift	h <sub>2</sub> (mm)		2000		2000	2000		
	4.4		h₃ (mm) h₄ (mm)	3000 3945	3000 3945	3000 3945	3000 3945	3000 3945		
	4.5	Height, mast extended  Height of overhead guard STD.	hs (mm)	2040	2040	2040	2040	2040		
	4.9	Seat height/stand height	h <sub>7</sub> (mm)	1000 520	1000 520	1000 520	1000 520	1000 520		
		Coupling height  Overall length								
ons	4.19	-	lı (mm)	2760 1840	2760	2760	2760	3040 1970		
Dimensions	4.20	Length to face of forks  Overall width	lz (mm)	1040	1840 1086	1840 1086	1840 1086	1120		
틉	4.21	Fork dimensions	b1 (mm)							
	4.22		s/e/l (mm)	35/100/920 IS02328 2A	35/100/920 IS02328 2A	35/100/920 IS02328 2A	35/100/920 IS02328 2A	40/122/1070 IS02328 2A		
	4.23	Fork carriage DIN 15 173 ISO 2328, class/type A,B  Fork-carriage width	b₃ (mm)	1000	1000	1000	1000	1000		
	4.25	Distance between fork-arms	bs (mm)	200/1000	200/1000	200/1000	240/1000	240/1000		
	4.31	Ground clearance, laden, below mast	m <sub>1</sub> (mm)	100	100	100	100	100		
	4.32	Ground clearance, raderly below mast	m <sub>2</sub> (mm)	110	110	110	110	110		
	4.33	Aisle width for pallets 1000 x 1200 crossways	Ast (mm)	3158	3158	3158	3158	3290		
	4.34	Aisle width for pallets 800 x 1200 crossways	Ast (mm)	3280	3280	3280	3280	3415		
	4.35	Turning radius	W <sub>a</sub> (mm)	1470	1470	1470	1470	1600		
	5.1	Travel speed, laden/unladen	km/h	16/16	16/16	16/16	16/16	15/15		
	5.2	Lift speed, laden/unladen	mm/s	450/600	450/600	450/600	430/550	400/550		
, n	5.3	Lowering speed, laden/unladen	mm/s	460/440	460/440	460/440	460/420	470/420		
data	5.5	Drawbar pull, laden/unladen	N	3500 /4000	3400 /3950	3300/3900	3200/3800	3050/3700		
auce	5.6	Max. Drawbar pull, laden/unladen	N	12000/12000	12000/12000	11600/11500	11500/11400	11200/11000		
, i	5.7	Gradeability, laden/unladen	%	16/18	16/18	16/18	15/17	13/15		
Performa	5.8	Max. gradeability, laden/unladen	%	20/20	20/20	20/20	18/20	15/18		
	5.9	Acceleration time, laden/unladen (0-10m)	S	4.5/4.1	4.6/4.2	4.7/4.3	4.8/4.4	4.9/4.5		
	5.10	Service brake	1	Hydraulic	Hydraulic	Hydraulic	Hydraulic	Hydraulic		
	5.11	Parking brake		Mechanical	Mechanical	Mechanical	Mechanical	Mechanical		
	6.1	Drive motor rating S2 60 min	kW	5x2 AC						
l e	6.2	Lift motor rating at S3 15%	kW	15 AC						
Combustion-engine	6.3	Battery acc. to DIN 43 531/35/36 A,B,C, no		DIN43531 A						
j-ioj	6.4	Battery voltage, nominal capacity K5	V/Ah	80/202	80/202	80/202	80/202	80/271		
bust	6.5	Battery weight	kg	220	220	220	220	300		
8	6.8	Min. battery weight	kg	200	200	200	200	280		
-	6.9	Max. battery weight	kg	300	300	300	300	350		
	8.1	Type of drive control	<u> </u>	MOSFET/AC	MOSFET/AC	MOSFET/AC	MOSFET/AC	MOSFET/AC		
	5.1	Manufacturer		Inmotion	Inmotion	Inmotion	Inmotion	Inmotion		
a 0.	8.2	Operating pressure for attachments	bar	150	150	150	150	150		
Addition data	8.3	Oil volume for attachments	I/min	35	35	35	35	35		
<del>*</del>	8.4	Sound level at the driver's ear according to EN / DIN 12 053	dB (A)	72	72	73	73	74		
	8.5	Towing coupling, type DIN		Φ24 Pin						
	9.1	Hydraulic Tank - capacity (drain & refill)	liter	33	33	33	33	43		
	J.1	,		- 55				1,5		

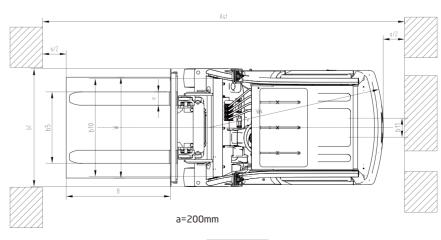
Note: XCD6: means INMOTION AC traveling system with AC Pump system, full-AC system, ZF reducer and KDS traveling motor

## XC Series 3-Wheel Electric Forklift Truck With Lithium Power Mast Specification

		Lifting height	Lowered overall height	Overall height		Free lifting height		Tilt range		Capacity				
_				With	Without	With	Without		R	Load center@500mm				
Туре	Model			backrest	backrest	backrest	backrest	F		1.3t	1.5t	1.6t	1.8t	2.0t
		mm	mm	mm	mm	mm	mm	(°)	(°)	kg	kg	kg	kg	kg
	M250	2500	1738	3445	3060	140	140	7	6	1300	1500	1600	1800	2000
	M270	2700	1838	3645	3260	140	140	7	6	1300	1500	1600	1800	2000
٠	M300	3000	1988	3945	3560	140	140	7	6	1300	1500	1600	1800	2000
wic	M330	3300	2138	4245	3860	140	140	7	6	1300	1500	1600	1800	2000
2-stage wide view mast	M350	3500	2238	4445	4060	140	140	7	6	1300	1500	1600	1800	2000
je sta	M360	3600	2338	4545	4160	140	140	7	6	1300	1500	1600	1800	2000
'n -	M400	4000	2588	4945	4560	140	140	7	6	1300	1500	1600	1800	2000
	M430	4300	2738	5245	4860	140	140	7	6	1200	1400	1500	1700	1900
	M450	4500	2838	5445	5060	140	140	7	6	1100	1300	1400	1600	1800
	U250	2500	1738	3445	3060.5	793	1090	7	6	1300	1500	1600	1800	2000
- e	U270	2700	1838	3645	3260.5	893	1190	7	6	1300	1500	1600	1800	2000
l ≟ a	U300	3000	1988	3945	3560.5	1043	1340	7	6	1300	1500	1600	1800	2000
2-stage full-free lifting mast	U330	3300	2138	4245	3860.5	1193	1490	7	6	1300	1500	1600	1800	2000
<u>8</u> ± ±	U350	3500	2238	4445	4060.5	1293	1590	7	6	1300	1500	1600	1800	2000
S-=	U360	3600	2288	4545	4160.5	1343	1640	7	6	1300	1500	1600	1800	2000
	U400	4000	2538	4945	4560.5	1593	1940	7	6	1300	1500	1600	1800	2000
	N400	4000	1888	4955	4552	943	1292	3.5	5	1300	1500	1600	1800	2000
	N430	4300	1988	5255	4852	1043	1392	3.5	5	1200	1400	1500	1700	1900
e t	N450	4500	2038	5455	5052	1093	1392	3.5	5	1100	1300	1400	1600	1800
3-stage full-free lifting mast	N470	4700	2113	5655	5252	1168	1492	3.5	5	1000	1200	1300	1500	1700
le fr	N480	4800	2138	5755	5352	1193	1492	3.5	5	1000	1200	1300	1500	1700
T ag	N500	5000	2213	5955	5552	1268	1592	3.5	5	900	1100	1200	1400	1600
₽ :=	N550	5500	2388	6455	6052	1443	1792	3.5	5	800	1000	1100	1250	1500
	N600	6000	2588	6955	6552	1643	1992	3.5	5	700	900	1000	1100	1300
	N650	6500	2788	7455	7052	1843	2192	3.5	5	530	730	800	950	1100







 $AST=a+W_a+\sqrt{(X+B)^2+(W/2)^2}$